



No more memorizing keyed in data codes. Touch the screen for the information you want displayed. Operation of our user-friendly TouchScreen Technology

is easy, just touch the screen to easily check the status of your system or make adjustments like inlet screen and discharge filter flush times.

Screen Features:

- Displays current pressure and flow
- Pump running status
- Auto restart status
- Analyzes system and informs operator when status is OK
- Displays the current Pressure Regulate Setpoint


Pump Screen Features:

- Displays readiness status of each pump
- Displays current running status of each pump
- Every pumps' total hours are displayed separately
- Touch to toggle between EBV and VFD Pressure Regulation
- Touch scroll through and select Lead Pump choice
- Displays current pressure and flow


Additional Screens Provide Access To:

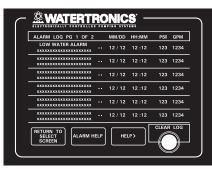
- Real time trending of all critical pump station functions
- System calibration
- Adjustment of demand-based pressure regulation settings
- Pressure and flow set points
- Filter flush settings
- Alarm status with flow and PSI time/date stamps
- Graphic X-Y plotting of pump starts, stops, flow and pressure
- Graphic plotting of lake level
- Troubleshooting guide





ALARM LOG PG 1 OF 2	MM/DD	HH:MM	PS	GPM
LOW PRESSURE	10 / 12	21 :15	90	3280
***************************************	00 / 00	00 :00	0	0
***************************************	00 / 00	00 :00	0	0
***************************************	00 / 00	00 :00	0	0
***************************************	00 / 00	00 :00	0	0
***************************************	00 / 00	00:00	0	0
RETURN TO SELECT SCREEN	HE	LP > [CLEAF	





P.O. Box 530, Hartland, WI 53029-0530 Phone: 262-367-5000 • Fax: 262-367-5551 Visit our website at: www.watertronics.com